

Data from 1.5 million UK animals..... & still growing!

Fantastic 2014 for VetCompass


VetCompass passed a notable milestone in July 2014 & now contains data on over 1.5 million animals. Information contributed now relates to over 10 million episodes of care at nearly 300 veterinary practices across the UK. Many thanks to all our participating practices, their clients & pets for their ongoing support.

First International conference on EBVM



Evidence-based veterinary medicine (EBVM) took a giant step forward in 2014 with the 1st International EBVM Network Conference in October. Organised by RCVS Knowledge, the

meeting was a huge success, treating 250 delegates to a diverse programme. The whole Team were lucky enough to attend, representing VetCompass through



oral & poster presentations, Dan O'Neill's with entry Pedigree ("Exposing Dogs using disorder prevalence

(green dots). July 2014 data") awarded 2nd prize in the conference poster competition. All 4 VetCompass conference posters are available on our website, along with video highlights of a fantastic event which we hope will be the first of many in this important field.

Dave Brodbelt & Dan O'Neill

VetCompass officially welcomes the PDSA!

We are delighted to announce participation of the Peoples Dispensary for Sick Animals (PDSA) in VetCompass from November 2014.

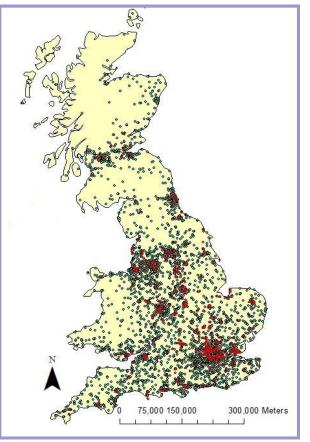
Steve Howard, Head of Clinical Services, on behalf of PDSA: 'As the largest UK veterinary charity, PDSA provides free veterinary



services to sick & injured animals & promotes responsible pet care. PDSA cares for more than 400,000 pets & provides 2.7 million treatments each year. Alongside our provision of frontline clinical care, PDSA has recognised the benefits that its large clinical database can bring to important nationwide epidemiological initiatives such as VetCompass. We hope that our involvement in this project will aid in the further development of evidence based veterinary medicine.'

> Team member Dan O'Neill speaks for us all in welcoming the PDSA on board: The involvement of PDSA will be hugely valuable to VetCompass, augmenting our existing database with their vital insight into health issues affecting PDSA patients across the UK'.

For more information & project updates visit www.rvc.ac.uk/VetCompass



Locations of participating practices (red dots) amongst all registered veterinary clinics in the UK

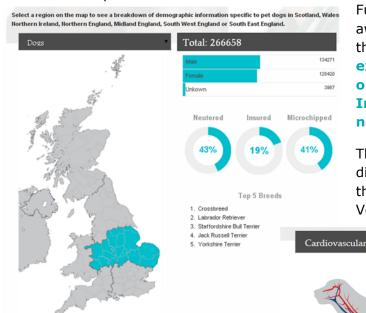


Explore VetCompass findings online!

The VetCompass Team are always keen to share project output as widely as possible. Publishing in peer reviewed journals, speaking at meetings & presenting at conferences are important elements of this, but we're always looking for new ways to make these vital data accessible to the broadest range of interested parties.

3967

Musculoskeleta



Funding from a recent RCVS Knowledge Trust

award has allowed us to develop these ideas further, and we are excited to announce the launch online, of two interactive Infographic displays, available now via the VetCompass website!

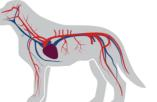
.



These visual tools break down demographic & disease prevalence estimates for UK dogs based on the huge volume of data currently held in our VetCompass database.

The Geographic Infographic summarises demographic information on UK pet dogs, based on 865,977 individual dogs attending 368 VetCompassparticipating clinics. Information is presented for the UK as a whole & by broad geographical region.


(www.rvc.ac.uk/vetcompass/ infographics/uk)



Per 1000 animals	
Heart (cardiac) murmur	39.39
Heart (cardiac) disease	8.75
Mitral valve disorder	5.66
Cerebrovascular accident (CVA)	3.09

A state of the sta

Per 1000 animals			
Osteoarthritis (degenerative joint disease, DJD)		37.6	
Arthritis			28.3
Lameness			17.3
Patellar luxation			12.4
Cruciate disease			12.4
Recumbency/reluctance to move		8.5	
Intervertebral disc disorder		7.2	
Hip dysplasia		7.2	



(www.rvc.ac.uk/vetcompass/infographics/canine)

Our thanks go to the RCVS Knowledge Trust We hope to extend this initiative to our feline data soon! The Anatomic Infographic displays the most common disorders recorded in a random sample of 3884 dogs attending 89 participating clinics over a four year period (1st September 2009 to 31st March 2013).

Users can select a body region or system from the menu to see recorded frequencies of related disorders in these dogs displayed in a clear, visual format.

Recent VetCompass research output

Peer-reviewed journal publications





Prevalence of disorders recorded in cats attending primary-care veterinary practices in England

O'Neill DG, Church DB, McGreevy PD, Thomson PC, Brodbelt DC Veterinary Journal; August 2014 [OPEN ACCESS]

This study describes the disorders most commonly diagnosed in a sample of 3584 cats attending 91 veterinary clinics in England. Differences between the disorders recorded in crossbred and purebred cats were explored.

Prescribing practices of primary-care veterinary practitioners in dogs diagnosed with bacterial pyoderma

Summers JF, Hendricks A, Brodbelt DC BMC Veterinary Research; October 2014 [OPEN ACCESS]

This study describes patient signalment, disease characteristics and treatment prescribed in a large number of UK, primary-care canine pyoderma cases. The estimated prevalence of canine pyoderma in the UK vet-visiting population is also reported.





Feline hyperthyroidism reported in primary-care veterinary practices in England: prevalence, associated factors and spatial distribution

Stephens MJ, O'Neill DG, Church DB, McGreevy PD, Thomson PC, Brodbelt DC *The Veterinary Record; November 2014*

This study highlights feline hyperthyroidism as a high prevalence disease in cats attending primary-care veterinary practices in England. Certain breeds and purebred cats overall had lower odds of hyperthyroidism than non-purebred cats.

Other VetCompass-related articles

Progress in purebred dog health since the Bateson report of 2010

O'Neill D The Veterinary Record; September 2014

In 2010, the Bateson report proposed recommendations to address issues relating to purebred dog health.

In this editorial, Dan O'Neill discusses the actions that have been taken in light of these recommendations, including his VetCompass PhD which explored the epidemiology of disorders reported in companion animals in England. VetCompass: why you should be taking notice of it



Veterinary Practice; August 2014

One of the Bateson Report's most significant recommendations was expansion of a practicebased companion animal health surveillance initiative in development at the RVC—the

> then fledgling VetCompass project. In this article Kevin Morris of Medivet discusses the development and potential of VetCompass which, he believes, could revolutionise veterinary care across the world.

Find details of other VetCompass publications on our website: www.rvc.ac.uk/VetCompass

Canine DMVD: Retrospective study findings

As part of her PhD studies within VetCompass, team member Maddy Mattin has been using project data to investigate clinically important aspects of degenerative mitral valve disease (DMVD) in UK dogs.

Increased risk of

DMVD diagnosis

was identified:

•In certain breeds

With increasing age

In males

Here's a sneak preview of the results, summarising some key findings:

Study population

111,967 dogs attending 93 practices during a 2 year period.

Estimated UK prevalence

Identification of 405 diagnosed cases suggested a minimum UK DMVD prevalence estimate of 0.4%. However, 3.5% (3962) of study dogs were classified as *possible* or *diagnosed* DMVD cases.



Definitions

Character-

Diagnosed cases: dogs with stated diagnosis of DMVD (or synonym) in records. dogs with a documented heart murmur consistent with DMVD. Possible cases:

Breed

Chihuahua

Whippet

Shih Tzu

Yorkshire Terrier

Border Collie

Poodle

istics of the 405 diagnosed **DMVD** cases

- Mean age disease first recorded: **9.5 years** (SD 3.2)
- Median recorded weight: **10.9kg** (IQR 8.3-15.8kg)
- 62.2% were male

25

20

15

10

5

0

%



Prevalence of murmurs consistent with DMVD recorded in

between dogs with *diagnosed* and *possible* DMVD.

clinical records of high-risk dog breeds

Deaths & survival patterns

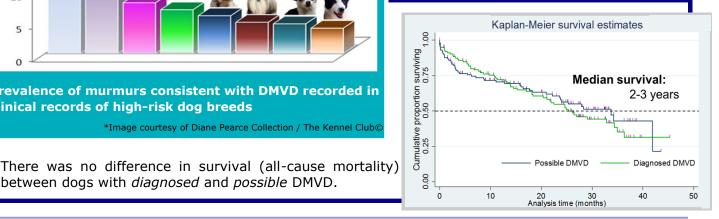
Cavalier King Charles Spaniel

King Charles Spaniel

212 (52.3%) dogs with diagnosed DMVD died during the follow-up period (median follow-up: 22 months).

Median survival time following disease detection was 2-3 years.

Purebred dogs, those weighing ≥ 20.0 kg and older dogs had a worse prognosis.



Contact us!

For further info, project updates and more....

Postal address: Royal Veterinary College, Hawkshead Lane, Hatfield, Hertfordshire AL9 7TA

*Image courtesy of Diane Pearce Collection / The Kennel Club@

Website: www.rvc.ac.uk/VetCompass E-mail address: vetcompass@rvc.ac.uk





Petplan

TRUST

CHARITABLE

Odds

Ratio

47.4

36.5

6.2

4.7

2.9

2.9

2.2

2.0

95%

CI

(31.6-71.1)

(18.9-70.5)

(2.9 - 13.3)

(1.9 - 11.9)

(1.4 - 6.2)

(1.5-5.7)

(1.3 - 3.6)

(1.1 - 3.6)